



# A SYMPHONY OF HUMANITY AND CRAFTSMANSHIP

In Japan, it is said that the energy a craftsman puts into their creation can be transferred to its recipients. This was certainly the intent in designing the first-ever Mazda CX-90. Every nuance is designed to express the creative spirit and energy of the craftsmen who created it, leaving you empowered, uplifted and invigorated with every drive.




#### AN APTIST'S CANIVAS

Under the skillful hands of Mazda's Takumi, or master craftsman, each Mazda is infused with meticulous detail rooted in Japanese tradition. This results in a timeless and authentic design that connects with you on a human level.







# A SYMPHONY OF LIGHT AND SHADOW

The refined signature sculpting across the Mazda CX-90 deepens the interplay of light and shadow, allowing the vehicle to absorb and reflect the beauty of the world around it.

Artisan Red Premium is a deep, sophisticated shade that accentuates the strength and beauty of form that takes shape as the vehicle moves throughout the world, constantly rendering new expressions of color.





### CRAFTED WITH TIMELESS ARTISTRY

The elongated hood line of the In-line 6 engine creates a larger canvas for Mazda craftsmen to develop the instantly recognizable profile of the CX-90. This evokes strength and agility with a powerful and stately silhouette.

The bold, striking appearance leaves a lasting impression wherever it goes. The powerful grille, sweeping LED headlamps, and chrome accents assert a sophisticated character.

The ideal proportions and standard 21" Diamond Cut aluminum alloy wheels give it a dominant and commanding presence.







# REDEFINING THE FUSION OF SPACE AND LUXURY

Guided by Mazda's KODO design principle, the Mazda CX-90 elevates the cabin experience to a level never seen before. Every element in the CX-90 puts focus on carefully curated materials combined in perfect harmony.

The continuous lines centered around the driver deliver a carefully considered cockpit design, while creating an open and welcoming interior space everyone can call their own.











## INTUITIVE CONNECTIONS

The Mazda CX-90 delivers a human-centric experience that is thoughtful as it is elegant.

Three main displays put everything you need, right where you need it: a 12.3" Mazda Connect infotainment LCD display, a 10.4" heads-up display, a fully digital 12.3" LCD display meter set.

The latest Mazda Connect lets you connect your phone via Android Auto or wireless Apple CarPlay, while a 12-Speaker BOSE® Sound System coupled with the refined quietness of the cabin provide a distinct auditory experience.





### PERSONALIZED FOR YOU

The imposing strength and elegance of the Mazda CX-90 conveys the intelligence of its front-engine, rear-wheel drive crossover architecture—an elevation of the Jinba-Ittai philosophy.

It goes further with a personalized level of comfort and driving ergonomics with the Mazda Driver Personalization System.

Enter your height and using cutting-edge facial recognition technology, it automatically adjusts over 250 settings tailored to your preferences.

Seat, steering wheel, door mirror, and heads-up display positions, as well as audio, climate, and vehicle settings are all fine-tuned to fit you like a glove.

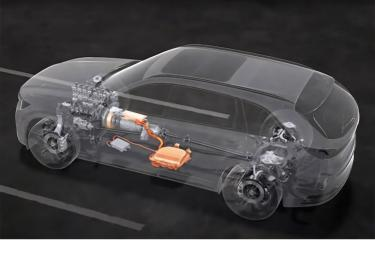
#### **CRAFTED WITH POWER**

Exemplifying genuine luxury, the Mazda CX-90 uses the Large Vehicle Platform to maximize human potential delivering excellent performance and superior stability.

The new-generation 3.3-liter e-SKYACTIV-G power unit features Mazda Hybrid Boost, Mazda's 48V hybrid system where its electric motor and internal combustion engine work in harmony to generate high output with excellent fuel economy and emissions performance. This is mated to an eight-speed multi-plate automatic with rear-hiased i-ACTIV All-Wheel Drive.

Kinematic Posture Control further adds stability when cornering by braking the inner rear wheel to mitigate body roll for a more confident ride.





# SUSTAINABILITY THAT INSPIRES

Committed to a multi-solution approach to sustainable mobility, the CX-90 combines strong environmental performance with the driving pleasure inherent in every Mazda.

Mazda Hybrid Boost captures energy that is normally wasted during braking and stores it in a compact lithium-ion battery. It deploys that energy to propel the vehicle-on its own with sufficient charge-saving fuel and optimizing performance.







# CONFIDENCE ON ANY ROAD

The ultimate driving experience is assured with the Mazda Intelligent Drive Select system (Mi-Drive).

Allowing the driver to select one of four switchable drive modes: Normal, Sport, Off-Road, and Towing, it delivers excellent performance and safety in the widest possible range of driving environments.



# EXPANDING YOUR AWARENESS

The i-Activsense safety technology on the Mazda CX-90 is engineered to heighten your senses and increase your awareness of the surroundings to prevent and mitigate collisions.

Active Driving Display projects all key information in your line of sight, helping you keep your eyes on the road.

The 360° View Monitor with See-Through View is a next-generation 360° monitor that provides an extended field of view when parking.


Hill Descent Control (HDC) provides a safe descent of steep slopes when the surface is rough or slippery, giving you confidence.

Mazda Radar Cruise Control (MRCC) with Cruising & Traffic Support (CTS) reduces driver fatigue when cruising by maintaining a constant distance between your CX-90 and the vehicle ahead. CTS monitors lane markings or the vehicle ahead to automatically keep your CX-90 centered within its lane.

### PRIDE OF OWNERSHIP

Mazda prides itself with building cars that create *Kizuna*—a lasting, almost inseparable bond forged through trust and support. This creates an emotional bond between car and driver.

Backed up by the concept of *Omotenashi* or supreme hospitality, it is all about offering premium service to premium customers.





Worry-free ownership is the hallmark of the Mazda driving experience.

We believe that ease of ownership is key to a long and lasting relationship

with your Mazda.

That is why every brand-new Mazda vehicle includes FREE parts and labor for every scheduled Preventive Maintenance Service for five years, or up to 100,000km odometer distance, whichever comes first. If you happen to need assistance, you may avail of emergency towing and minor roadside repair support\*, which comes with your brand-new Mazda. These unique benefits further enhance your Mazda's three-year, or 100,000km, New Vehicle Limited Warrantv. Bumper-to-Bumper coverage.\*\*

With over 19 full-service dealerships across the country ready to attend to your vehicle's needs, you can celebrate the joy and freedom of driving that only a Mazda can deliver.

Owning a Mazda is more than just driving with confidence and reassurance.

A hassle-free ownership experience is the fulfillment of Mazda's promise to be your reliable partner in life's amazing journeys.





#1 in 2016 and 2019 according to the J.D. Power Philippines Customer Service Index (CSI) Study<sup>5M</sup>

For J.D. Power 2019 award information, visit jdpower.com/awards

\*subject to third-party charges

\*\* For the full list of the warranty coverage, please see your Mazda Service Warranty Booklet.

#### SPECIFICATIONS

MAZDA CX-90		3.3L AWD HEV TURBO EXCLUSIVE (White Interior)	3.3L AWD HEV TURBO EXCLUSIVE (Tan Interior)	3.3L AWD HEV TURBO (Black Interior)
Transmission		SKYACTIV-DRIVE 8-Speed Automatic	SKYACTIV-DRIVE 8-Speed Automatic	SKYACTIV-DRIVE 8-Speed Automatic
Drivetrain		I-ACTIV All-Wheel Drive	I-ACTIV All-Wheel Drive	I-ACTIV All-Wheel Drive
Mi-Drive		Normal, Sport, Off-Road, & Towing Mode	Normal, Sport, Off-Road, & Towing Mode	Normal, Sport, Off-Road, & Towing Mode
Off-Road Traction A	ssist	Equipped	Equipped	Equipped
Kinematic Posture	Control	Equipped	Equipped	Equipped
I-STOP		Equipped	Equipped	Equipped
DIMENSIONS & WEIG	GHTS			
Overall Length		5,120mm	5,120mm	5,120mm
Overall Width		1,994mm	1,994mm	1,994mm
Overall Height		1,745mm	1,745mm	1,745mm
Wheelbase		3,120mm	3,120mm	3,120mm
Tread				
	Front	1,705mm	1,705mm	1,705mm 1.708mm
	Rear	1,708mm 203mm	1,708mm 203mm	1,708mm 203mm
Ground Clearance		5 9m	203mm 5.9m	203mm 5.9m
Minimum Turning		5.9m 2.140kg	5.9m 2.140kg	2,140kg
Minimum Curb W	eignt	2,140kg	2,140kg	2,140kg
ENGINE				
Туре		Turbo e-SKYACTIV-G, In-line 6-Cylinder, 24-Valve, DOHC	Turbo e-SKYACTIV-G, In-line 6-Cylinder, 24-Valve, DOHC	Turbo e-SKYACTIV-G, In-line 6-Cylinder, 24-Valve, DOHC
Electrification		48-Volt Hybrid System with 0.33 kWh Lithium-ion Battery	48-Volt Hybrid System with 0.33 kWh Lithium-ion Battery	48-Volt Hybrid System with 0.33 kWh Lithium-ion Battery
Displacement		3,283cc	3,283cc	3,283cc
Compression Ratio	0	12:1	12:1	12:1
Fuel System		Electrically Controlled Fuel Injection	Electrically Controlled Fuel Injection	Electrically Controlled Fuel Injection
Recommended Fu	el	91-95 RON Gasoline	91-95 RON Gasoline	91-95 RON Gasoline
Maximum Output	(PS/rpm)	284 / 5,000 - 6,000	284 / 5,000 - 6,000	284 / 5,000 - 6,000
Maximum Torque	(Nm/rpm)	450 / 2,000 - 3,500	450 / 2,000 - 3,500	450 / 2,000 - 3,500
Integrated Electric N	Aotor Output (kW/PS)	12.4 / 16.9	12.4 / 16.9	12.4 / 16.9
Integrated Electric N	Aotor Torque (Nm)	153	153	153
Top Speed (Km/h	)	210	210	210
0-100 Km/h		7.6 seconds	7.6 seconds	7.6 seconds
Fuel Tank Capacity	v	74 liters	74 liters	74 liters
Emissions		Euro 4	Euro 4	Euro 4
STEERING				
Type		Rack & Pinion	Rack & Pinion	Rack & Pinion
Power Steering Typ	oe	Electric Power-Assisted Steering	Electric Power-Assisted Steering	Electric Power-Assisted Steering
,	Material Color Adjustment Control Switch Paddle Shifters	Leather Wrapped Tan & Black Electric Tilt & Telescopic Audio, Bluetooth® Hands-Free, Cruise Control, & MID Equipped	Leather Wrapped Tan & Black Electric Tilt & Telescopic Audio, Bluetooth® Hands-Free, Cruise Control, & MID Equipped	Leather Wrapped Black Electric Tilt & Telescopic Audio, Bluetooth® Hands-Free, Cruise Control, & MID Equipped
SUSPENSION				
Type				
	Front Rear	Double Wishbone Multi-Link	Double Wishbone Multi-Link	Double Wishbone Multi-Link

			(White Interior)	(Tan Interior)	(Black Interior)
BRAKES					
Туре	Front Rear		Ventilated Discs Ventilated Discs	Ventilated Discs Ventilated Discs	Ventilated Discs Ventilated Discs
Parking Brake			Electric Parking Brake with Auto Brake Hold	Electric Parking Brake with Auto Brake Hold	Electric Parking Brake with Auto Brake Hold
EXTERIOR					
Front Grille			Gloss Black Bar Type	Gloss Black Bar Type	Gloss Black Bar Type
Signature Fende	r Garnish	Color	Bright Chrome	Bright Chrome	Black
Front Bumper N	loulding	Color	Body Color	Body Color	Black
Wheel Arch Mo	ulding	Color	Body Color	Body Color	Black
Side Door Mou		Color	Body Color	Body Color	Black
Rear Bumper M		Color	Body Color	Body Color	Black
Side Mirrors	Type	Color	Power Adjust, Auto Fold, Auto Tilt, & Auto Dimming with Memory Body Color	Power Adjust, Auto Fold, Auto Tilt, & Auto Dimming with Memory Body Color	Power Adjust, Auto Fold, Auto Tilt, & Auto Dimming with Memory Body Color
Tires	Size		275/45 R21	275/45 R21	275/45 R21
Wheels			21" Diamond Cut Aluminum Alloy Wheels	21" Diamond Cut Aluminum Alloy Wheels	21" Silver Metallic Aluminum Alloy Wheels
Headlamps	Type Running La High Beam		Adaptive LED Headlamps (ALH) with Auto Leveling & Auto On/Off LED Equipped	Adaptive LED Headlamps (ALH) with Auto Leveling & Auto On/Off LED Equipped	Adaptive LED Headlamps (ALH) with Auto Leveling & Auto On/Off LED Equipped
Rear Combinati				LED with Passive Collision Signal	LED with Passive Collision Signa
Wipers	Front		Rain Sensing Wipers	Rain Sensing Wipers	Rain Sensing Wipers
Electric Glass Si			Panoramic Panoramic	Panoramic Panoramic	Panoramic
Roof Rails		Equipped	Equipped	Equipped	
Power Liftgate			Hands-Free with Height Adjustment Memory	Hands-Free with Height Adjustment Memory	Hands-Free with Height Adjustment Memory
NTERIOR					
Seats					
Seats	Material		White Nappa Leather	Tan Nappa Leather with Quilted Leganu Suede	Black Nappa Leather
	1st Row	Driver Passenger Ventilation	10-Way Power Adjust with Memory 10-Way Power Adjust Driver & Front Passenger	10-Way Power Adjust with Memory 10-Way Power Adjust Driver & Front Passenger	10-Way Power Adjust with Memor 10-Way Power Adjust Driver & Front Passenger
	2nd Row	Type	Captain Seats with Center Console, Cupholders, & Dual USB-C Ports	Captain Seats with Center Console, Cupholders, & Dual USB-C Ports	60:40 Split Fold-down with Center Armrest, Cupholders, Dual USB-C Ports, & One-Touch Walk-in Switch for 3rd Row
	3rd Row	Ventilation	Equipped 50:50 Split Fold-down with Cupholders, Dual USB-C Ports,	Equipped 50:50 Split Fold-down with Cupholders, Dual USB-C Ports,	60:40 Split Fold-down with Cupholders, Dual USB-C Ports,
	SIG KOW		& Ventilation Louvres	& Ventilation Louvres	& Ventilation Louvres
Interior Upholste		Material	& Ventilation Louvres White Woven Fabric with Kakenui Stitching	& Ventilation Louvres  Tan Leganu Suede with Tan Stitching	& Ventilation Louvres  Black Leather with Titanium  Stitching
Interior Upholste		Material Material	& Ventilation Louvres  White Woven Fabric with		Black Leather with Titanium

3.3L AWD HEV TURBO EXCLUSIVE 3.3L AWD HEV TURBO EXCLUSIVE 3.3L AWD HEV TURBO

MAZDA CX-90

MAZDA CX-90		3.3L AWD HEV TURBO EXCLUSIVE (White Interior)	3.3L AWD HEV TURBO EXCLUSIVE (Tan Interior)	3.3L AWD HEV TURBO (Black Interior)
INTERIOR				
Audio System Type Connectivity Speakers		Mazda Connect with 12.3" LCD Display Dual USB-C, Bluetooth <sup>a</sup> Hands-free, Android Auto, & Wireless Apple CarPlay 12-Speaker BOSE* Sound System	Mazda Connect with 12.3" LCD Display Dual USB-C, Bluetooth® Hands-Free, Android Auto, & Wireless Apple CarPlay 12-Speaker BOSE® Sound System	Mazda Connect with 12.3" LCD Display Dual USB-C, Bluetooth® Hands-Free, Android Auto, & Wireless Apple CarPlay 12-Speaker BOSE® Sound Syster
Wireless Charger		Equipped	Equipped	Equipped
Meter Set		12.3" LCD Display	12.3" LCD Display	12.3" LCD Display
Active Driving Displa	ny HUD	10.4" Front Windshield Projected	10.4" Front Windshield Projected	10.4" Front Windshield Projected
Climate Control	Front Rear	Automatic Dual-Zone Climate Control Automatic Climate Control with Rear Ventilation Louvres	Automatic Dual-Zone Climate Control Automatic Climate Control with Rear Ventilation Louvres	Automatic Dual-Zone Climate Control Automatic Climate Control with Rear Ventilation Louvres
Driver Personalization System		Equipped with Driving Position Guidance	Equipped with Driving Position Guidance	Equipped with Driving Position Guidance
Driver Entry/Exit Assist		Equipped	Equipped	Equipped
Push Start / Stop Button		Equipped	Equipped	Equipped
Ambient Lighting		LED	LED	LED
Courtesy Lamps		LED	LED	LED
Rear View Mirror		Frameless with Auto-Dimming	Frameless with Auto-Dimming	Frameless with Auto-Dimmin
Power Windows		One-Touch Up/Down (All Windows)	One-Touch Up/Down (All Windows)	One-Touch Up/Down (All Windows)
Sunglass Holder		Equipped	Equipped	Equipped
Rear Door Sunshades		Equipped	Equipped	Equipped
AFETY & SECURITY				
Airbags		7 Airbags: Dual Front, Front Side, Side Curtain, & Driver's Knee	7 Airbags: Dual Front, Front Side, Side Curtain, & Driver's Knee	7 Airbags: Dual Front, Front Side Side Curtain, & Driver's Knee
Anti-Lock Braking System (ABS)		Equipped with Electronic Brakeforce Distribution (EBD)	Equipped with Electronic Brakeforce Distribution (EBD)	Equipped with Electronic Brakeforce Distribution (EBD)
Dynamic Stability Control		Equipped	Equipped	Equipped
Hill Descent Control		Equipped	Equipped	Equipped
Smart Koylore Entry System		Equipped	Fauinned	Equipped

		rosition Guidance	rosition Guidance	rosition Guidance					
Driver Entry/Exit Assist		Equipped	Equipped	Equipped					
Push Start/ Stop Button Ambient Lighting Courtesy Lamps		Equipped LED LED	Equipped LED LED	Equipped LED LED					
					Rear View Mirror		Frameless with Auto-Dimming	Frameless with Auto-Dimming	Frameless with Auto-Dimming
					Power Windows  Sunglass Holder  Rear Door Sunshades		One-Touch Up/Down (All Windows) Equipped Equipped	One-Touch Up/Down (All Windows) Equipped Equipped	One-Touch Up/Down (All Windows) Equipped Equipped
SAFETY & SECURITY									
Airbags		7 Airbags: Dual Front, Front Side, Side Curtain, & Driver's Knee	7 Airbags: Dual Front, Front Side, Side Curtain, & Driver's Knee	7 Airbags: Dual Front, Front Side, Side Curtain, & Driver's Knee					
Anti-Lock Braking System	(ABS)	Equipped with Electronic Brakeforce Distribution (EBD)	Equipped with Electronic Brakeforce Distribution (EBD)	Equipped with Electronic Brakeforce Distribution (EBD)					
Dynamic Stability Contro	l .	Equipped Equipped	Equipped Equipped	Equipped Equipped					
Hill Descent Control									
Smart Keyless Entry Syste	m	Equipped	Equipped	Equipped					
360° View Monitor		Equipped with See-Through View Front & Rear	Equipped with See-Through View Front & Rear	Equipped with See-Through View Front & Rear					
Parking Sensors									
Seatbelt Reminder		Driver & All Passengers	Driver & All Passengers	Driver & All Passengers					
ISOFIX Child Seat Ancho	rs	Equipped	Equipped	Equipped					
Child Lock Protection		Equipped	Equipped	Equipped					
I-ACTIVSENSE									
Mazda Radar Cruise Con	trol	Equipped	Equipped	Equipped					
Smart Brake Support									
	Front	Equipped with Forward Obstruction Warning	Equipped with Forward Obstruction Warning	Equipped with Forward Obstruction Warning					
	Rear	Equipped Equipped	Equipped	Equipped					

Front Cross Traffic Alert

Cruising & Traffic Support

Driver Monitoring System

Driver Attention Alert

I-ACTIVSENSE			
Mazda Radar Cruise Control	Equipped	Equipped	Equipped
Smart Brake Support	Equipped with Forward	Equipped with Forward	Equipped with Forward
Front	Obstruction Warning	Obstruction Warning	Obstruction Warning
Rear	Equipped	Equipped	Equipped
Lane Departure Warning	Equipped with Lane Keep Assist	Equipped with Lane Keep Assist	Equipped with Lane Keep Assist
Blind Spot Monitoring	Equipped with Vehicle	Equipped with Vehicle	Equipped with Vehicle
	Exit Warning	Exit Warning	Exit Warning
Rear Cross Traffic Alert	Equipped with Rear Cross	Equipped with Rear Cross	Equipped with Rear Cross
	Brake Support	Brake Support	Brake Support

Equipped with Front Cross Brake Support

Equipped

Equipped

Equipped

Equipped with Front Cross

Brake Support

Equipped

Equipped

Equipped

Equipped with Front Cross Brake Support

Equipped

Equipped

Equipped

Mazda Philippines reserves the right to change or modify equipment specifications at any time without prior notice.

### **AVAILABLE COLORS**



Artisan Red Premium



Rhodium White Premiu



Machine Gra



Platinum Quai



Sonic Silve



let Black



Deep Crystal Blue